

APPLY IDAHO APPLICATION GUIDE

Contact

applyidaho@edu.idaho.gov



















ACCESS

apply.nextsteps.idaho.gov/ *You must have an EDUID to create an account



1. PERSONAL INFORMATION

We will need basic information about you like your preferred name (you can use your nickname here), your Social Security Number, citizenship, etc. You can also update your phone number(s) and email address if you typed them incorrectly on the account setup page.

Preferred names			
Student's Preferred Fi	rst Name Student	Student's Preferred Last Name	
et us know if you go by someti	hing other than your legal name.		
Social Security Number	er (SSN)		
SSN			
Citizenship\Tribal Affi	liation\Native Language		
Citizenship	Idaho Tribal Affiliation	Native Language	
Please select the option that best describes your citizenship status.	If you are a member of an Idaho tribe, select your tribe from the drop down.	Select your native language (the language you speak at home) in the drop down.	
Military Service			
Are you currently	serving in the U.S. Armed F	orces/National Guard?	
Contact Information -	Cell/Landline		
c.ened i none		I agree to receive text messages	

ADDRESS INFORMATION

Type in your permanent address (the place at which you normally reside, receive mail, and which you call home).

If you receive mail at a different location, make sure to fill that out so colleges and universities can send you correspondence like your acceptance letter as well as information on registration and housing.

Indicate where you are hoping to live your first year at college. If you are not sure yet, use your best guess! This is used for planning purposes and it's not an official housing application.

HINT

You can use the numbers at the top to navigate each page. You can also click on the Previous or Next buttons.

650 W state Street	Address Line 1	
Address Line 2	Address Line 2	
City		
Boise	City	
State ZIP	State	
Idaho 83702	Idaho ZIP	
ne place at which you normally reside, receive mail and which you call home.	location other than where you currently reside and call home.	
Housing Plans /here do you hope to live your first y	ear at college? an application for housing and you can	
Housing Plans There do you hope to live your first y This is just to help us plan - this isn't		

Relationship	Cell/Landline
Guardian Phone	Cellphone
First Name	Last Name
Email	
Address Line 1	Address Line 2
City	State ZIP
Parent/Guardian Education Level /hat is the highest level of education Level Bachelor's degree or higher elect any Idaho institutions a pare	ion received by a parent/guardian?

2. FAMILY INFORMATION

Provide the phone number, name, email address, and mailing address of your parent/guardian.

Indicate the highest level of education received by a parent/guardian.

If a parent/guardian has received a technical certificate, Associate's degree, or Bachelor's degree or higher, select any Idaho institutions a parent or guardian graduated from.

Indicate the military service of a parent/guardian.



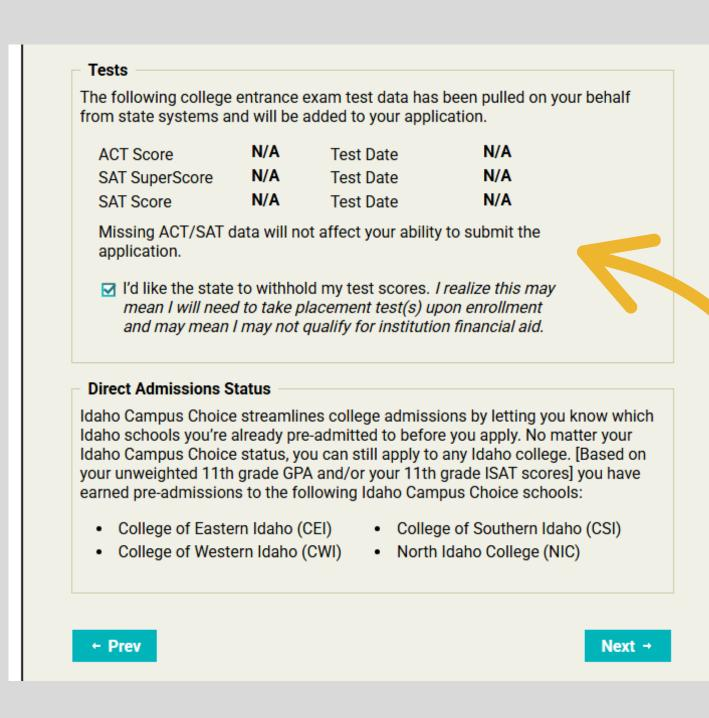
APPLY IDAHO APPLICATION GUIDE

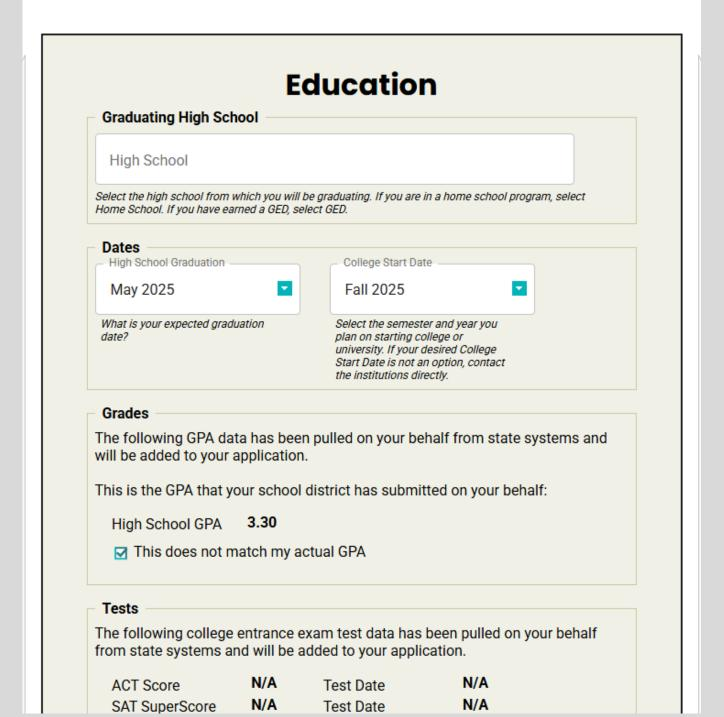
3. EDUCATION

Select your high school, graduation date, and expected college start date from the dropdowns.

Review your unwieghted GPA and ACT/SAT test scores.

- Check the box if you feel like your state-reported GPA or test score is incorrect.
- Check the box if you do not want the college and universities to receive your test scores.





Review your Direct Admissions Status before going on to the selection of institutions and majors.

Your status lets you know which schools you are already pre-admitted to, should you choose to apply!

4. INSTITUTIONS/MAJORS

Review the instructions that provide step-by-step guidance for adding schools and majors.

When searching for a major, the system will highlight the schools that offer it. You can search Undecided if you are unsure.

You can only apply to one major per school. Whichever school you choose to accept enrollment, you can discuss with their Admissions team about major changes.

Double check you have added all the majors and schools you want to apply to. After you submit, you can add schools, but you cannot change the major to the ones you've already applied to.

You can select one, two, three, or all 10 colleges and universities listed in the application.



Inst	ed Institutions/Majors Major		
BSU	Health Studies - General Emphasi	S	remove
CWI	General Studies (formerly Liberal		remove
ISU	Nursing		remove
NIC	Health Professions & Nursing Pre	requisites	remove
bel	rt searching for a major or subje ow. If you aren't sure, or don't wa search for "Undecided".		
_	nin to select your colleges! Click ans they offer the major you are		highlighted, which
3. Imp	oortant to consider for your selec For each college you select, you able to select multiple majors f	u can only choose one m	najor. You are not
	t checking the box isn't enough! th college you want to apply to. You will see the schools and m If you do not see any of your ch instruction step.	ajors you are applying to	listed at the top.
applica: This se	hange your mind about your maj tion, you will need to contact the lection is not a commitment to e when you arrive at the institution.	admissions office of the enroll—it simply indicates	e college directly.
Searc	h Available Majors		
See	where each college is located and sel	learn more about them bef	ore making your
	pise State University (BSU)	Idaho State University Lewis-Clark State Colle	



APPLY IDAHO APPLICATION GUIDE

Supplemental Questions You do not have to complete all the supplemental questions right now. You may log out of the system and come back later to finish. However, your application is not submitted until you hit the "Submit" button. **Additional Application Questions** Some institutions need to capture additional details before they can process your application. Please be aware a few of the questions are required for your application to be considered. The following questions about past behavior give you the opportunity to provide explanations of any past behavioral incidents in order to give the institutions the complete context of those incidents and to assist them in making admissions decisions. Please respond to the following questions regarding past behavior. Have you ever been convicted of a felony or been required to register as a sex offender by any legal authority in the U.S. or any other country? Requested by: CWI. ISU Have you ever been expelled from a high school, college, or university? Requested by: CWI, ISU **Student Services** The following questions are not required to complete your application. However, you are strongly encouraged to complete these questions so you can be matched with student services available at the institution(s) where

6. FINAL REVIEW

Just like that, you are done!

complete what is noted.

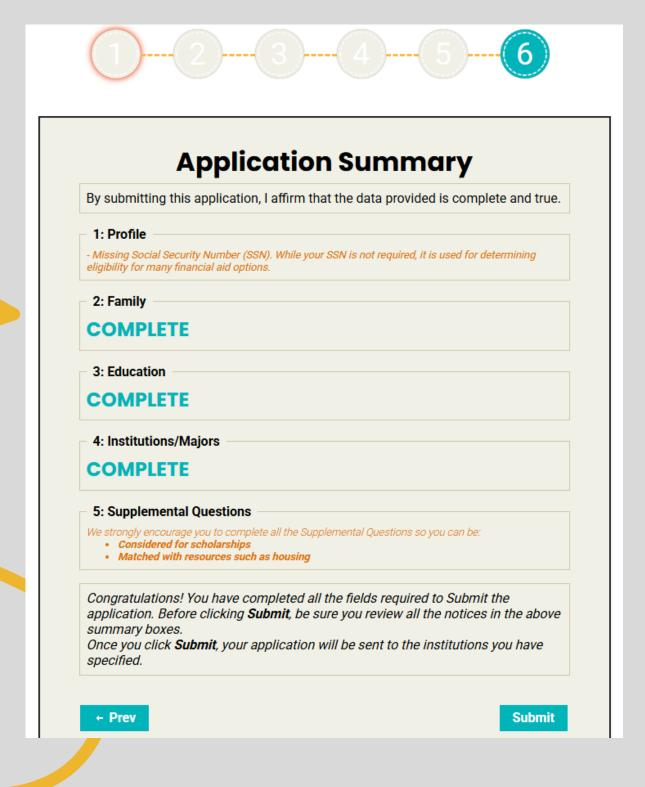
Review each page to double check your information. If there are missing requirements, go back ot that page to

If all required information is complete, you are ready to submit!

5. SUPPLEMENTAL QUESTIONS

While the majority of these questions are optional, we encourage you to complete them as schools use them to match you to resources such as housing and scholarships.

Depending on your GPA and the institutions you are applying to, there may be some questions you **must** answer before you can submit your application.



QUICK FAQS

Who can use Apply Idaho?

Idaho High School seniors with an EDUID (state identifier number) enrolled in an Idaho public high school or charter school, homeschool students, and Idaho private school students whose schools elected to participate in a state sponsored application.

Is there a cost for me to apply?

No! There is no cost for students using Apply Idaho. You can apply to a college or school directly on their website, but there may be a fee to apply, whereas Apply Idaho does not require an application fee to create an account or submit.

Can I pause and return to my application at a later time?

Yes. You have the option to return to your account and complete your application later, as all information is saved. However, once you hit "submit," your application will be sent and cannot be changed. You can only edit profile information and add schools.

Can I change my program/major in Appy Idaho after I submit?

No. You cannot edit the original major selection with the institution you submitted to. You will need to contact the college or university directly to update your major/program that was submitted.

Am I only allowed to apply to colleges listed on my Idaho Campus Choice letter?

You can apply to any college or university listed in the Apply Idaho application. Applying to colleges outside of your letter means you are not guaranteed pre-admission.

I haven't received my confirmation email?

Double check you are using a personal email. School email accounts often block external emails.